FIGARO, HAIR DETECTION AND SEGMENTATION IN THE WILD

Michele Svanera, Umar Riaz Muhammad, Riccardo Leonardi, and Sergio Benini

Department of Information Engineering
University of Brescia, Italy
Email: {m.svanera005, riccardo.leonardi, sergio.benini}@unibs.it

ABSTRACT

Hair is one of the elements that mostly characterize people appearance. Being able to detect hair in images can be useful in many applications, such as face recognition, gender classification, and video surveillance. To this purpose we propose a novel multi-class image database for hair detection in the wild, called *Figaro*. We tackle the problem of hair detection without relying on a-priori information related to head shape and location. Without using any human-body part classifier, we first classify image patches into *hair* vs. *non-hair* by relying on *Histogram of Gradients* (HOG) and *Linear Ternary Pattern* (LTP) texture features in a random forest scheme. Then we obtain results at pixel level by refining classified patches by a graph-based multiple segmentation method. Achieved segmentation accuracy (85%) is comparable to state-of-the-art on less challenging databases.

Index Terms— image texture analysis, image segmentation, hair detection, hair database

1. INTRODUCTION

Hair is one of the defining characteristics of humans. Even if attitudes towards hair, such as hairstyles and hair removal, vary widely across different cultures and historical periods, hairstyle is often related to person's social position, such as age, gender, or religion [1]. Hair detection in images is useful for face recognition and retrieval [2], gender classification [3], head detection [4], surveillance applications [5], and the analysis of shot types in videos [6].

Despite being such an important feature of human appearance, hair detection and modelling have not been widely studied in computer vision, probably because it is a challenging task due to the variety of hair patterns and the confusion between hair and the background. To ease the problem, most of previous approaches on hair detection assume faces in frontal view, and infer hair location with the help of a-priori known spatial information. A typical detection chain includes a face and/or eye zone detection [7, 8, 2] followed by a color modelling scheme for discriminating skin vs. hair. A variant to this procedure introduces the use of probability maps based on head shape and position, such as in [9, 10, 11].

Only recently few approaches remove the restriction of analysis to frontal view. Wan et al. in [12] propose a coarse-to-fine hair segmentation method on near-frontal and multi-pose head-shoulder database by using a combination of probability maps, fixation points, and graph-based segmentation, while authors in [5] combine fast head detection and background modelling working also from back views.

An obstacle which probably limites research on this topic is the lack of a shared database annotated for hair detection from unconstrained view. Most repositories available for facial features [13, 7] contain only frontal or near-frontal views and are normalized according to face or head size. Databases for texture analysis do not usually include hair texture, except rare cases, such as the class *braided* in [14]. Finally, with the exception of *OpenSurfaces* [15], which is however lacking further subdivision into hairstyles, no database provides properly segmented hair images from unconstrained view.

As a first contribution, in this paper we make available *Figaro*, the first multi-class image database for hair detection in the wild¹. It contains 840 unconstrained view images with persons, subdivided into seven different hairstyles classes (*straight*, *wavy*, *curly*, *kinky*, *braids*, *dreadlocks*, *shortmen*), where each image is provided with the related manually segmented hair mask. Examples of database images and related ground-truth masks are given in Figure 1, while a complete description of the database is given in Section 2.

As a second contribution, in this paper we tackle hair detection and segmentation on unconstrained view images contained in *Figaro* without using any human-body part classifier (face, head-and-shoulder, etc.) nor any a-priori information about head shape and location. A first step classifies image patches into *hair* vs. *non-hair* by relying only on texture characteristics. In particular Section 3 describes how *Histogram of Gradients* (HOG) [16] and *Linear Ternary Pattern* (LTP) [17] features are exploited to feed a *Random Forest* classifier [18]. A second stage performs hair segmentation at pixel level (as described in Section 4) by combining results obtained at patch level with those obtained by a graph-based segmentation [19]. After presenting results in Section 5, conclusion and future work are drawn in Section 6.

http://projects.i-ctm.eu/en/project/figaro



Fig. 1. Example from *Figaro*, a multi-class hair image database. First row: examples from the seven hair-style classes (*straight*, *wavy*, *curly*, *kinky*, *braids*, *dreadlocks*, *short-men*). Second row: the related ground-truth masks.

2. DATABASE DESCRIPTION

To perform hair detection in the wild we built - and now make publicly available - a database using Google Images [20] for the retrieval process. After a manual filtering for removing errors and not suitable samples, *Figaro* eventually contains 840 head-shoulder images, covering diverse hair color, with no constrains on the angle of shooting, complex indoor and outdoor backgrounds, and trying to keep an equal balance between female and male images.

Since hair exists in a variety of textures, depending on curl pattern, volume, and consistency, *Figaro* is the first multiclass hair database where images are organized in the following classes: *straight, wavy, curly, kinky, braids, dreadlocks and short-men*, each containing 120 images. This categorization extends the four types of Andre Walker's taxonomy (*straight, wavy, curly, kinky*) to three extra categories (*braids, dreadlocks and short-men*), to broaden the scope of the analysis.

The ground-truth of hair regions is manually labeled using a commercial image editor to select a binary mask associated to hair location in the image (white for *hair*, black for *non-hair*), as shown in the examples of Figure 1 (second row) for all class examples.

Being images different in size and aspect ratio, a normalization procedure is applied. Since individuals are shot from all angles, it is not possible to carry out typical normalization procedures used for frontal views, such as using the head rectangle or applying a fixed distance between the eyes. Here the employed normalization factor is chosen so as to reduce the size of the maximum squared area contained in the white region of the ground-truth mask to 250×250 pixels. For this reason images containing only hair regions smaller than 250×250 pixels are a-priori discarded from the database.

3. HAIR PATCH CLASSIFICATION

The first processing step aims at discriminating patches of hair from those which are not. We tackle such a binary classification task by a pipeline which involves a feature extraction phase, followed by a machine learning method to train a classifier, which eventually returns a binary image where patches are classified as *hair* or *non-hair*, as shown in Figure 2.

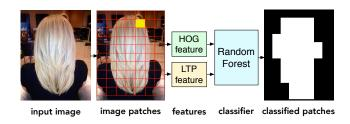


Fig. 2. System workflow for hair patch classification.

Detecting the presence of hair is accomplished without relying on any a-priori information about head location, but only making use of texture descriptors. In literature textures are used for effective classification of material and visual traits: filter banks in [21], Gabor wavelets in [2], convolution kernels in [22], and a combination of features including multi-orientation Gabor filters in [23]. Recent developments in texture classification [14] use *Convolutional neural networks* (CNN) at early stages on fixed 227×227 patches, size which is hardly compatibile with images in *Figaro*.

In this work we explore two classic texture features: *Histogram of Oriented Gradient* (HOG) and *Local Ternary Pattern* (LTP), both working on patches of small dimensions. Originally developed for pedestrian detection [16], HOG technique counts occurrences of gradient orientation in image local regions, and has become a feature widely used in object detection. LTP, originally proposed in [17] as a generalization

of the *Local Binary Pattern* (LBP) [24], can be considered as a way of summarizing local gray-level structure. Given a local neighborhood around each pixel, LTP thresholds the neighborhood at the value of the central pixel (\pm a threshold thr) and uses the resulting binary codes as local descriptors. To reduce the number of bins when histogramming the feature, we adopt the *uniform pattern* extension which assignes all non-uniform patterns to a single bin.

Texture descriptors in different combinations, HOG, LTP, and a concatenation HOG+LTP, feed a *Random Forest* (RF) classifier [18], a discriminative model made by an ensemble of randomly trained decision trees. Training is performed on patches extracted on 700 randomly sampled images (100 per class), leaving 140 for testing, and averaging on ten iterations. Tests are conducted on all combinations of the following parameters: HOG ($block_{dim} = \{5, 15, 25, 35, 50, 75, 100\}$, $bins = \{4, 8, 12\}$, $cell_{dim} = \{5, block_{dim}\}$); LTP ($block_{dim} = \{15, 25, 35, 50, 75, 100\}$, $thr = \{0.02, 0.05, 0.07\}$); HOG+LTP ($block_{dim} = \{25, 35\}$, $cell_{dim} = block_{dim}$, bins = 12, threshold t = 0.02); RF ($trees = \{100, 200\}$).

Performance on patch classification are evaluated by comparing classification results with ground-truth masks. Two precision-recall curves which return best scores of F-measure, are presented in Figure 3 for each different combination of the features. All best curves are obtained with blocks of 25 and 35 pixels, same cell dimension, and 100 trees. Two best HOG curves are obtained using 12 bins. Best LTP results ($thr = \{0.02\}$) perform better than HOG configurations. Best results obtained by combining HOG+LTP ($bins = \{12\}$, $thr = \{0.02\}$) show no substantial increase in performance with respect to LTP best curves. Results in Figure 3 also account for improvements achieved by a morphological opening (3×3 cross kernel) which removes isolated non-hair patches, while a closing fills small holes found in the hair region.

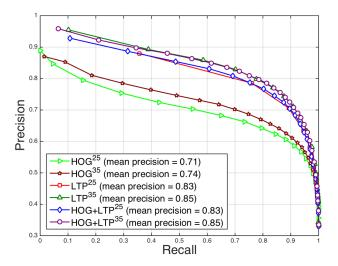


Fig. 3. Hair classification performance on image patches.

4. HAIR SEGMENTATION

The second processing step aims at segmenting the hair region at pixel level. Exploiting the coarse output of the previous step, which provides classified images at patch level, a graph-based segmentation method is applied to the candidate hair regions to refine results by incorporating hair color information. The advantage of this coarse-to-fine strategy relies in the fact that patch classification removes most of the background areas; then the segmentation step is performed on patch based candidate regions avoiding interference by unknown zones far from hair.

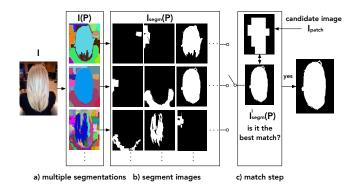


Fig. 4. System workflow for pixel segmentation.

The proposed processing chain is described in Figure 4. The input image I is processed by the Felzenszwalb and Huttenlocher algorithm [19], an efficient graph-based segmentation method. This technique is ruled by three different parameters: the smooth value σ , a pixel difference threshold k, and the minimum pixel number in a segment m. Without any a-priori information about the target to segment, this algorithm has a relevant problem of parameter selection that reduces its generality: the resulting segmented image could be in fact over-segmented or under-segmented, depending on the selected parameter set. Turning the algorithm weakness into strength, we exploit different combinations of parameters $P = \{\sigma, k, m, s\}$, where s is a scale factor to downscale the image before segmentation, to obtain multiple segmentations of the input image, as shown in Figure 4-a.

Considering each single segment of each segmented image obtained with parameter P as a binary image itself $I_{segm}^i(P)$ (as in Figure 4-b), we match all segment images $I_{segm}^i(P)$ with the patch based hair classified image I_{patch} , i.e. the output of the first processing step, in order to estimate the best parameter set $\bar{P} = \{\bar{\sigma}, \bar{k}, \bar{m}, \bar{s}\}$ so as:

$$\bar{P} = \arg\max_{P,i}(accuracy(I_{patch}, I_{segm}^{i}(P)))$$
 (1)

i.e. this maximisation step (in Figure 4-c) selects, from all possible segments obtained from multiple segmentations, the one that best covers, in terms of accuracy, the patch based hair candidate.

5. EXPERIMENTAL RESULTS

Experiments evaluate segmentation results from best six patch based classifications shown in Figure 3. Multiple segmentations on original images are obtained by all combinations of the following parameters: $\sigma = \{0.3, 0.5, 0.7\},$ $k = \{300, 500, 700\},$ $m = \{500, 1000, 1500, 2000\},$ $s = \{1, 0.8, 0.6\}.$ As in Section 3, tests are conducted on 140 test images randomly sampled from the database, and averaging on ten iterations. Performance assess the consistency of hair segmentation and the ground-truth masks in terms of Precision, Recall, F-measure and Accuracy, as reported in Table 2.

Table 1. Pixel segmentation performance.

Method	Prec.(%)	Rec.(%)	$F_1(\%)$	Acc.(%)
HOG^{25}	74.2	77.4	75.8	84.2
HOG^{35}	74.1	76.8	75.4	84.0
LTP^{25}	80.1	74.7	77.3	86.0
\boldsymbol{LTP}^{35}	80.8	74.4	<i>77.</i> 5	86.2
$HOG+LTP^{25}$	82.1	70.2	75.7	86.2
$HOG+LTP^{35}$	80.2	73.9	76.9	85.6

Again LTP³⁵ achieves the best performance, while the concatenation of both texture features show no substantial increase with respect to single LTP cases. As a support to the choice of having multiple segmentations to select the best matching segment, we report the marginal distribution of best parameters for LTP³⁵ (in Figure 5), showing that, due to the database variety, a high variation of parameters is needed. Measuring segmentation performance obtained using

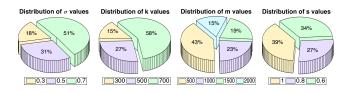


Fig. 5. Distributions of best parameters (based on LTP³⁵).

the ground-truth masks for best segment matching (instead of the patch based classified images) we obtain 92.3% of Accuracy and 87.8% of F_1 , implying that segmentation errors are mainly due to previous misclassification of hair patches. Some examples of input images (with ground-truth), patch based classifications, and final outputs are shown in Figure 6.

Since a direct comparison with other methods is not possible due to the unavailability of databases shared by other research groups, we report performance declared in [12] for indirect comparison. In this work authors compare more methods on a conventional Near-frontal Head-shoulder Database of 1000 images (NDH1000), and a more challenging Multipose Head-shoulder Database of 3820 images (MHD3820).



Fig. 6. 1^{st} row: original images and ground-truth. 2^{nd} row: patch based classification. 3^{rd} row: hair segmentation results.

By inspecting images in [12] we can estimate that the challenge level provided by MHD3820, at least on the 920 non-frontal views included, is comparable with images in *Figaro*. Considering that [12] to obtain the best score on MHD3820 ($F_1 = 77.3\%$, as reported in Table 2) exploits a-priori information on hair location, and that only a portion of the images are in non-frontal views, we expect our algorithm, which scores $F_1 = 77.5\%$ on *Figaro*, to be at least comparable with reported state-of-the-art, if not superior.

Table 2. Hair segmentation performance comparison $F_1(\%)$.

	<u> </u>		1 1 1
Algorithm	NHD1000	MHD3820	FIGARO840
[8]	65.6	64.0	-
[9]	81.3	66.9	-
[12]	85.0	77.3	-
Our method	n.a.	n.a.	77.5

6. CONCLUSION

In this paper we presented a method for hair detection and segmentation. Detection is first achieved by a patch based approach which exploits texture features for binary classification. Hair segmentation is then accomplished by refining results obtained at patch level by multiple segmentations obtained by a graph-based algorithm. As a first advance, hair segmentation is performed on unconstrained view images without using any a-priori information about head and hair location. Second, we make available *Figaro*, a database of 840 images with human hair taken from unconstrained views, for allowing further comparison among diverse hair segmentation algorithms. Results are comparable to other recent methods exploiting a-priori information on constrained databases.

7. REFERENCES

- [1] V. Sherrow, Encyclopedia of Hair: A Cultural History, Greenwood Press, 2006.
- [2] Y. Yacoob and L. Davis, "Detection and analysis of hair," *Pattern Analysis and Machine Intelligence, IEEE Transactions on*, vol. 28, no. 7, pp. 1164–1169, 2006.
- [3] K. Ueki, H. Komatsu, S. Imaizumi, K. Kaneko, S. Imaizumi, N. Sekine, J. Katto, and T. Kobayashi, "A method of gender classification by integrating facial, hairstyle, and clothing images," in *Pattern Recogni*tion (ICPR), 2004. Proceedings of the 17th International Conference on, Aug 2004, vol. 4, pp. 446–449 Vol.4.
- [4] Z. Zhang, H. Gunes, and M. Piccardi, "An accurate algorithm for head detection based on xyz and hsv hair and skin color models," in *Image Processing* (*ICIP*), 2008. 15th IEEE International Conference on, Oct 2008, pp. 1644–1647.
- [5] Y. Wang, Z. Zhou, E. Teoh, and B. Su, "Human hair segmentation and length detection for human appearance model," in *Pattern Recognition (ICPR)*, 2014. Proceedings of the 22nd International Conference on. IEEE, 2014, pp. 450–454.
- [6] M. Svanera, S. Benini, N. Adami, R. Leonardi, and A. B. Kovács, "Over-the-shoulder shot detection in art films," in *Content-Based Multimedia Indexing (CBMI)*, 2015. 13th International Workshop on. 2015, IEEE.
- [7] C. Rousset and P. Coulon, "Frequential and color analysis for hair mask segmentation," in *Image Processing* (*ICIP*), 2008. 15th IEEE International Conference on. IEEE, 2008, pp. 2276–2279.
- [8] D. Wang, S. Shan, W. Zeng, H. Zhang, and X. Chen, "A novel two-tier bayesian based method for hair segmentation," in *Image Processing (ICIP)*, 2009. 16th IEEE International Conference on, Nov 2009, pp. 2401–2404.
- [9] K. Lee, D. Anguelov, B. Sumengen, and S.B. Gokturk, "Markov random field models for hair and face segmentation," in *Automatic Face Gesture Recognition*, 2008. 8th IEEE International Conference on, Sept 2008.
- [10] D. Wang, S. Shan, H. Zhang, W. Zeng, and X. Chen, "Isomorphic manifold inference for hair segmentation," in *Automatic Face Gesture Recognition*, 2013. 10th IEEE International Conference on, April 2013.
- [11] K. Khan, M. Mauro, and R. Leonardi, "Multi-class semantic segmentation of faces," in *Image Processing (ICIP)*, 2015. 22nd IEEE International Conference on, Sept 2015, pp. 827–831.

- [12] D. Wang, X. Chai, H. Zhang, H. Chang, W. Zeng, and S. Shan, "A novel coarse-to-fine hair segmentation method," in *Automatic Face Gesture Recognition*, 2011. 11th IEEE International Conference on. IEEE, 2011, pp. 233–238.
- [13] A. Martinez and R. Benavente, "The AR face database," *Rapport technique*, vol. 24, 1998.
- [14] M. Cimpoi, S. Maji, I. Kokkinos, S. Mohamed, and A. Vedaldi, "Describing textures in the wild," in *Computer Vision and Pattern Recognition (CVPR)*, 2014. *IEEE Computer Society Conference on*, June 2014, pp. 3606–3613.
- [15] S. Bell, P. Upchurch, N. Snavely, and K. Bala, "Opensurfaces: A richly annotated catalog of surface appearance," ACM Transactions on Graphics, vol. 32, no. 4, pp. 111, 2013.
- [16] N. Dalal and B. Triggs, "Histograms of oriented gradients for human detection," in *Computer Vision and Pattern Recognition (CVPR)*. *IEEE Computer Society Conference on*, June 2005, vol. 1, pp. 886–893 vol. 1.
- [17] X. Tan and B. Triggs, "Enhanced local texture feature sets for face recognition under difficult lighting conditions," *Image Processing, IEEE Transactions on*, vol. 19, no. 6, pp. 1635–1650, June 2010.
- [18] L. Breiman, "Random forests," *Machine learning*, vol. 45, no. 1, pp. 5–32, 2001.
- [19] P. Felzenszwalb and D. Huttenlocher, "Efficient graph-based image segmentation," *International Journal of Computer Vision*, vol. 59, no. 2, pp. 167–181, 2004.
- [20] "Google images," https://images.google.com/.
- [21] M. Varma and A. Zisserman, "A statistical approach to material classification using image patch exemplars," *Pattern Analysis and Machine Intelligence, IEEE Transactions on*, vol. 31, no. 11, pp. 2032–2047, 2009.
- [22] G. Schwartz and K. Nishino, "Visual material traits: Recognizing per-pixel material context," in *Computer Vision Workshops (ICCVW)*, 2013 IEEE International Conference on, Dec 2013, pp. 883–890.
- [23] L. Sharan, C. Liu, R. Rosenholtz, and E. Adelson, "Recognizing materials using perceptually inspired features," *International Journal of Computer Vision*, vol. 103, no. 3, pp. 348–371, 2013.
- [24] T. Ahonen, A. Hadid, and M. Pietikäinen, "Face recognition with local binary patterns," in *Computer Vision (ECCV)*, 2004. 8th European Conference on, pp. 469–481. Springer, 2004.