Baseband modulation instability as the origin of rogue waves

Fabio Baronio, ^{1,*} Shihua Chen, ² Philippe Grelu, ³ Stefan Wabnitz, ¹ and Matteo Conforti ⁴
¹ Dipartimento di Ingegneria dell'Informazione, Università di Brescia, Via Branze 38, 25123 Brescia, Italy

² Department of Physics, Southeast University, Nanjing 211189, China

³ Laboratoire Interdisciplinaire Carnot de Bourgogne, UMR 6303 CNRS-Université de Bourgogne, Boîte Postale 47870 Dijon Cedex 21078, France

⁴ PhLAM/IRCICA UMR 8523/USR 3380, CNRS-Université Lille 1, F-59655 Villeneuve d'Ascq, France

(Received 20 December 2014; published 4 March 2015)

We study the existence and properties of rogue-wave solutions in different nonlinear wave evolution models that are commonly used in optics and hydrodynamics. In particular, we consider the Fokas-Lenells equation, the defocusing vector nonlinear Schrödinger equation, and the long-wave-short-wave resonance equation. We show that rogue-wave solutions in all of these models exist in the subset of parameters where modulation instability is present if and only if the unstable sideband spectrum also contains cw or zero-frequency perturbations as a limiting case (baseband instability). We numerically confirm that rogue waves may only be excited from a weakly perturbed cw whenever the baseband instability is present. Conversely, modulation instability leads to nonlinear periodic oscillations.

DOI: 10.1103/PhysRevA.91.033804 PACS number(s): 42.65.Tg, 05.45.Yv, 02.30.Ik

I. INTRODUCTION

Many nonlinear wave equations associated with different physical systems exhibit the emergence of extreme highamplitude events that occur with low probability, and yet may have dramatic consequences.

Perhaps the most widely known examples of such processes are the giant oceanic *rogue waves* [1] that unexpectedly grow with a great destructive power from the average sea level fluctuations. This makes the study of rogue waves a very important problem for ocean liners and hydrotechnic constructions [2,3]. Hence, it is not surprising that the phenomenon of rogue waves has attracted the ample attention of oceanographers over the past decade. Although the existence of rogue waves has been confirmed by multiple observations, uncertainty still remains on their fundamental origins [4].

In recent years, research on oceanic rogue waves has also drawn the interest of researchers in many other domains of physics and engineering applications, which share similar complexity features: In particular, consider nonlinear optics [5]. The ongoing debate on the origin and definition of rogue waves has stimulated the comparison of their predictions and observations in hydrodynamics and optics since analogous dynamics can be identified on the basis of their common mathematical models [6].

So far, the focusing nonlinear Schrödinger equation (NLSE) has played a pivotal role as a universal model for rogue-wave solutions, both in optics and in hydrodynamics. For example, the Peregrine soliton, first predicted as far as 30 years ago [7], is the simplest rogue-wave solution of the focusing NLSE. This rogue wave has only recently been experimentally observed in optical fibers [8], water-wave tanks [9], and plasmas [10].

For several systems the standard focusing NLSE turns out to be an oversimplified description: This fact pushes the research to move beyond this model. In this direction, recent developments consist of including the effect of dissipative terms. In fact, a substantial supply of energy (for instance, from the wind in oceanography or from a pumping source in laser cavities) is generally required to drive rogue-wave formation [11]. Because of their high amplitude or great steepness, rogue-wave generation may be strongly affected by higher-order perturbations, such as those described by the Hirota equation [12], the Sasa-Satsuma equation [13], and the derivative NLSE [14].

The study of rogue-wave solutions to coupled wave systems is another hot topic where several advances were recently reported. Indeed, numerous physical phenomena require modeling waves with two or more components. When compared to scalar dynamical systems, vector systems may allow for energy transfer between their different degrees of freedom, which potentially yields rich and significant new families of vector rogue-wave solutions. Rogue-wave families have been recently found as solutions of the vector NLSE (VNLSE) [15–18], the three-wave resonant interaction equations [19], the coupled Hirota equations [20], and the long-wave–short-wave (LWSW) resonance [21].

As far as rogue-wave excitation is concerned, it is generally recognized that modulation instability (MI) is among the several mechanisms which may lead to rogue-wave excitation. MI is a fundamental property of many nonlinear dispersive systems, that is associated with the growth of periodic perturbations on an unstable continuous-wave background [22]. In the initial evolution of MI, sidebands within the instability spectrum experience an exponential amplification at the expense of the pump. The subsequent wave dynamics is more complex, and it involves a cyclic energy exchange between multiple spectral modes. In fiber optics, MI seeded from noise results in a series of high-contrast peaks of random intensity. These localized peaks have been compared with similar structures that are also seen in studies of ocean rogue waves [5]. Nevertheless, the conditions under which MI may produce an extreme wave event are not fully understood. A rogue wave may be the result of MI, but conversely not every kind of MI necessarily leads to rogue-wave generation [18,23–25].

^{*}fabio.baronio@unibs.it

In this paper, our aim is to show that the condition for the existence of rogue-wave solutions in different nonlinear wave models, which are commonly used both in optics and in hydrodynamics, coincides with the condition of baseband MI.

We define baseband MI as the condition where a cw background is unstable with respect to perturbations having infinitesimally small frequencies. Conversely, we define passband MI as the situation where the perturbation experiences gain in a spectral region not including $\omega=0$ as a limiting case. We will consider here the Fokas-Lenells equation (FLE) [14], the defocusing VNLSE [18], and the LWSW resonance [21]. As we will see, in the baseband-MI regime multiple rogue waves can be excited. Conversely, in the passband regime, MI only leads to the birth of nonlinear oscillations.

We point out that, in this paper, we consider as a rogue wave a wave that appears from nowhere and disappears without a trace. More precisely, we take as a formal mathematical description of a rogue wave a solution that can be written in terms of rational functions with the property of being localized in both coordinates.

II. FOKAS-LENELLS EQUATION

The FLE is a partial differential equation that has been derived as a generalization of the NLSE [26,27]. In the context of optics, the FLE models the propagation of ultrashort nonlinear light pulses in monomode optical fibers [27].

For our studies, we write the FLE in a normalized form

$$i(1+i\kappa\,\partial_{\tau})\psi_{\xi} + \frac{1}{2}\psi_{\tau\tau} + \sigma|\psi|^{2}(1+i\kappa\,\partial_{\tau})\psi = 0, \quad (1$$

where $\psi(\xi,\tau)$ represents the complex envelope of the field; ξ,τ are the propagation distance and the retarded time, respectively; each subscripted variable in Eq. (1) stands for partial differentiation. σ ($\sigma=\pm 1$) denotes a self-focusing ($\sigma=1$) or self-defocusing ($\sigma=-1$) nonlinearity, respectively. The real positive parameter κ ($\kappa\geqslant 0$) represents a spatiotemporal perturbation. For $\kappa=0$, Eq. (1) reduces to the NLSE.

Soliton, multisolitons, breathers, and rogue-wave solutions have been recently found for Eq. (1). Let us examine the existence condition for these rogue waves. The rogue-wave solutions may be expressed as [14]

$$\psi = \psi_0 \left[1 - \frac{2iK^3(\xi + 2\kappa\tau) + \sigma K/a^2}{D + i\kappa K\gamma} \right], \tag{2}$$

where $\psi_0 = ae^{i(\omega\tau - \beta\xi)}$ represents the background solution of Eq. (1), a is the real amplitude parameter (a > 0), ω is the frequency; moreover $\beta = \omega^2/2K - \sigma a^2$, $K = 1 - \omega\kappa$, $\gamma = K^2\tau + (K^2 - 1)\xi/(2\kappa)$, $D = (\sigma\gamma + a^2\kappa K\xi)^2 + a^2\alpha^2\xi^2 + \sigma K/(4a^2)$, and $\alpha = \pm \sqrt{\sigma K - a^2\kappa^2 K^2}$.

The rogue-wave solutions (2) depend on the real parameters a and ω for fixed σ and κ . In the focusing regime ($\sigma=1$), rational rogue waves exist for ω in the range $[1/\kappa-1/(a^2\kappa^3),1/\kappa]$. Whereas in the defocusing regime rogue waves exist for ω in the range $[1/\kappa,1/\kappa+1/(a^2\kappa^3)]$. Figure 1 shows the domains of rogue-wave existence in the plane (ω,κ) for either the focusing or the defocusing regime. Surprisingly, exponential soliton states exist in the complementary region of the (ω,κ) plane (see Ref. [14] for details on the properties of these nonlinear waves). Figure 2 illustrates a typical example of rogue-wave solution (2).

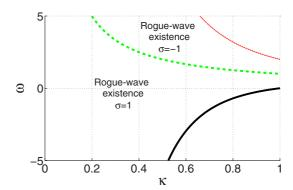
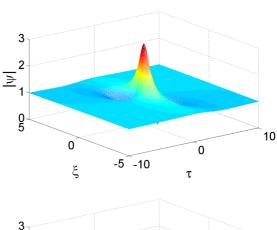


FIG. 1. (Color online) Existence domains of rogue waves in the plane (κ,ω) with a=1 in the focusing regime $(\sigma=1)$ and defocusing regime $(\sigma=-1)$. The red dotted line denotes $\omega=1/\kappa+1/\kappa^3$; the green dashed line denotes $\omega=1/\kappa$; the black solid line denotes $\omega=1/\kappa-1/\kappa^3$.

Let us turn our attention now to the linear stability analysis of the background solution of Eq. (1). A perturbed nonlinear background can be written as $\psi_p = [a+p]e^{i(\omega\tau-\beta\xi)}$, where $p(\xi,\tau)$ is a small complex perturbation that satisfies a linear differential evolution equation. Whenever p is τ periodic with frequency Ω , i.e., $p(\xi,\tau) = \eta_s(\xi)e^{i\Omega\tau} + \eta_a(\xi)e^{-i\Omega\tau}$, such an equation reduces to a set of 2×2 linear ordinary differential equations $\eta'=iM\eta$ with $\eta=[\eta_s,\eta_a^*]^T$ (here the prime stands for differentiation with respect to τ). For any given real frequency Ω , the generic perturbation $\eta(\xi)$ is a linear combination of exponentials $e^{iw_j\xi}$ where w_j , (j=1,2) are the two eigenvalues of the matrix $M=\{M_{ij}\}$, whose elements



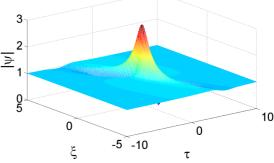


FIG. 2. (Color online) Typical rogue soliton states. Top, focusing regime $\sigma=1, \, \kappa=0.5$ and $a=1, \, \omega=0$. Bottom, defocusing regime $\sigma=-1, \, \kappa=0.5$ and $a=1, \, \omega=4$.

read as

$$\begin{split} M_{11} &= \frac{-\frac{1}{2}\Omega^2 + \sigma a^2 K - \Omega(\omega + \beta \kappa + \sigma a^2 \kappa)}{(K - \kappa \Omega)}, \\ M_{12} &= \frac{\sigma a^2 K}{(K - \kappa \Omega)}, \\ M_{21} &= -\frac{\sigma a^2 K}{(K + \kappa \Omega)}, \\ M_{22} &= \frac{\frac{1}{2}\Omega^2 - \sigma a^2 K - \Omega(\omega + \beta \kappa + \sigma a^2 \kappa)}{(K + \kappa \Omega)}. \end{split}$$

Since the entries of matrix M are all real, the eigenvalues w_j are either real, or they appear as complex-conjugate pairs. The eigenvalues of matrix M are the roots of its characteristic polynomial,

$$B(w) = B_2 w^2 + B_1 w + B_0,$$

$$B_2 = K^2 - \kappa^2 \Omega^2,$$

$$B_1 = \Omega(2\beta \kappa K + \kappa \Omega^2 + 2K\omega),$$

$$B_0 = \frac{1}{4} \Omega^2 [4\sigma a^2 K + \omega^2 (1 + 1/K)^2 - \Omega^2].$$
 (3)

MI occurs whenever M has an eigenvalue w with a negative imaginary part. Indeed, if the explosive rate is $G(\Omega) = -\text{Im}\{w\} > 0$, perturbations grow exponentially, such as $\exp(G\xi)$ at the expense of the pump wave.

MI is well depicted by displaying the gain $G(\Omega)$ as a function of a, ω , σ , κ , and Ω . The resulting MI gain spectrum is illustrated in Figs. 3 and 4.

These figures show the MI gain in the focusing and defocusing regimes, respectively. In both cases, baseband MI is only present in a certain subset of the ω, κ parameters. Since the gain band [where $G(\Omega) \neq 0$] can be written as $0 \leqslant \Omega_1 < 0$

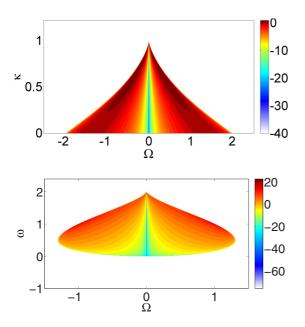


FIG. 3. (Color online) Maps of logarithmic MI gain (10 $\log_{10} G$) in the focusing ($\sigma=1$) FLE (1). Top, MI on the (Ω,κ) plane, calculated for the case of a=1, $\omega=1$. Bottom, MI on the (Ω,ω) plane, calculated for the case of a=2, $\kappa=0.5$.

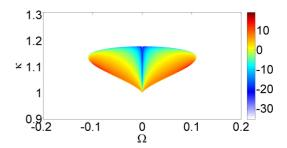


FIG. 4. (Color online) Maps of logarithmic MI gain (10 $\log_{10} G$) in the defocusing ($\sigma = -1$) FLE (1). MI on the (Ω, κ) plane, calculated for the case of a = 2, $\omega = 1$.

 $\Omega < \Omega_2$ (and its symmetric counterpart with respect to $\Omega = 0$), baseband MI is obtained if $\Omega_1 = 0$, whereas passband MI occurs for $\Omega_1 > 0$.

We proceed next by focusing our attention on the MI gain spectrum by evaluating the sign of the discriminant Δ of the characteristic polynomial (3): This leads to

$$\operatorname{sgn}\{\Delta\} = \operatorname{sgn}\{\Omega^2 - 4a^2\sigma K^3(1 - a^2\kappa^2\sigma K)\}. \tag{4}$$

If the discriminant Δ is positive, the characteristic polynomial has two real roots, and there is no MI. On the other hand if the discriminant Δ is negative, the characteristic polynomial B has two complex conjugate roots, and Eq. (1) exhibits baseband MI. It is clear from Eq. (4) that for FLE if there is MI, it is of baseband type only: Either the system is modulationally unstable for $\Omega \to 0$, or there is no MI at all. The interesting finding is that the sign constraint on the discriminant, which determines the presence of baseband MI, leads to the condition that ω should be in the range $[1/\kappa - 1/(a^2\kappa^3), 1/\kappa]$ in the focusing regime ($\sigma = 1$) and in the range $[1/\kappa, 1/\kappa + 1/(a^2\kappa^3)]$ in the defocusing regime ($\sigma = -1$). These conditions exactly coincide with the constraints that are required for the existence of the rogue-wave solution (2).

These results are important since they show that, for both the focusing and the defocusing regimes, rogue-wave solutions of Eq. (1) only exist in the subset of the parameter's space where also baseband MI is present.

We checked the results of our analysis by extensive numerical solutions of Eq. (1). These simulations indeed confirm that, in the baseband MI regime, multiple rogue waves can be generated from an input plane-wave background with a superimposed random noise seed (see Fig. 5).

III. DEFOCUSING VNLSE

The defocusing VNLSE constitutes another model that has been thoroughly exploited for the description of fundamental physical phenomena in several different disciplines. In oceanography, for instance, it may describe the interaction of crossing currents [28]. In the context of nonlinear optics, it has been derived for the description of pulse propagation in randomly birefringent fibers [29] or coupled beam propagation in photorefractive media [30].

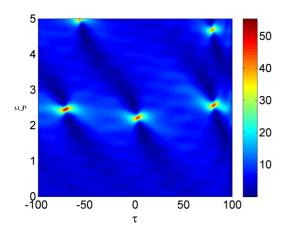


FIG. 5. (Color online) Color plot of $|\psi(\xi,\tau)|^2$ from the numerical solution of the focusing FLE (1) in the baseband MI regime. The initial condition is a plane wave perturbed by a random noise seed with parameters: a=2, $\omega=1$, $\kappa=1.15$, and $\sigma=-1$.

For our studies, we write the defocusing VNLSE in the following dimensionless form:

$$i\psi_{\xi}^{(1)} + \psi_{\tau\tau}^{(1)} - 2(|\psi^{(1)}|^2 + |\psi^{(2)}|^2)\psi^{(1)} = 0,$$

$$i\psi_{\xi}^{(2)} + \psi_{\tau\tau}^{(2)} - 2(|\psi^{(1)}|^2 + |\psi^{(2)}|^2)\psi^{(2)} = 0,$$
(5)

where $\psi^{(1)}(\xi,\tau), \psi^{(2)}(\xi,\tau)$ represent complex wave envelopes; ξ,τ are the propagation distance and the retarded time, respectively; each subscripted variable in Eq. (5) stands for partial differentiation. Note that Eq. (5) refers to the defocusing (or normal dispersion) regime. Unlike the case of the scalar NLSE, rational rogue solutions of the defocusing VNLSE do exist as was recently demonstrated [18]. These rogue-wave solutions can be expressed as

$$\psi^{(j)} = \psi_0^{(j)} \left[\frac{p^2 \tau^2 + p^4 \xi^2 + p \tau (\alpha_j + \beta \theta_j) - i \alpha_j p^2 \xi + \beta \theta_j}{p^2 \tau^2 + p^4 \xi^2 + \beta (p \tau + 1)} \right],$$
(6)

with j=1,2. $\psi_0^{(j)}=a_je^{i(\omega_j\tau-\beta_j\xi)}$ represents the background solution of Eq. (5), a_j are the real amplitude parameters $(a_j>0)$, ω_j are the frequencies, and $\beta_j=\omega_j^2+2(a_1^2+a_2^2)$.

Moreover, $\alpha_j=4p^2/(p^2+4\omega_j^2), \ \theta_j=(2\omega_j+ip)/(2\omega_j-ip), \ \beta=p^3/\chi(p^2+4\omega_1\omega_2), \ p=2\operatorname{Im}(\lambda+k), \omega_1+\omega_2=2\operatorname{Re}(\lambda+k), \ \omega_1-\omega_2=2\omega, \ \text{and} \ \chi=\operatorname{Im} \ k.$ The evaluation of the complex values of λ and k should be performed as follows. The parameter λ is the double solution of the polynomial $A(\lambda)=\lambda^3+A_2\lambda^2+A_1\lambda+A_0=0$ with $A_0=-k^3+k(\omega^2+a_1^2+a_2^2)+\omega(a_2^2-a_1^2), \ A_1=-k^2-\omega^2+a_1^2+a_2^2, \ \text{and} \ A_2=k.$ Moreover, the constraint on the double roots of $A(\lambda)$ is satisfied whenever the discriminant of $A(\lambda)$ is zero, which results in the fourth-order polynomial condition $D(k)=k^4+D_3k^3+D_2k^2+D_1k+D_0=0$ with $D_0=(\omega^2-a_1^2-a_2^2)^3/(2^4\omega^2)-(3/4)^3(a_2^2-a_1^2)^2, D_1=-9(a_2^2-a_1^2)(2\omega^2+a_1^2+a_2^2)/(2^4\omega), \ D_2=-[8q^4-(a_1^2+a_2^2)^2+20\omega^2(a_1^2+a_2^2)]/(2^4\omega^2), \ \text{and} \ D_3=(a_2^2-a_1^2)/(2\omega).$ Thus, λ is the double solution of the third-order polynomial $A(\lambda)$, and k is any strictly complex solution of the fourth-order polynomial D(k) (see Ref. [18] for details on nonlinear wave calculations and characteristics).

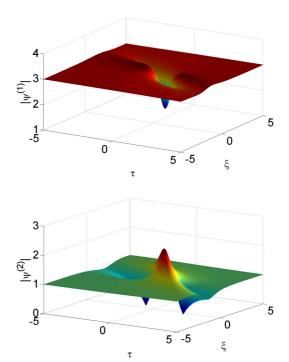


FIG. 6. (Color online) Rogue-wave envelope distributions $|\psi^{(1)}(\tau,\xi)|$ and $|\psi^{(2)}(\tau,\xi)|$ of expression (6). Here, $a_1=3$, $a_2=1$, and $\omega=1$. $k=2.369\,54+1.1972i$ and $\lambda=-1.691\,62-1.797\,21i$.

The rogue waves (6) depend on the real parameters a_1 , a_2 , and ω which originate from the backgrounds: a_1 , a_2 represent the amplitudes, and 2ω represents the frequency difference of the waves. Figure 6 shows a typical dark-bright solution (6).

In the defocusing regime, it has been demonstrated [18] that rogue waves exist in the subset of parameters a_1, a_2, ω where

$$(a_1^2 + a_2^2)^3 - 12(a_1^4 - 7a_1^2a_2^2 + a_2^4)\omega^2 + 48(a_1^2 + a_2^2)\omega^4 - 64\omega^6 > 0.$$
 (7)

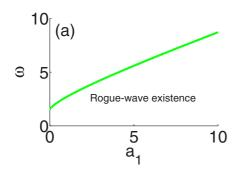
Figure 7 illustrates two characteristic examples of the existence condition for rogue waves. In particular, Fig. 7 shows that for a fixed ω , the background amplitudes should be sufficiently large in order to allow for rogue-wave formation.

Let us turn our attention now to the linear stability analysis of the background solution of Eq. (5). A perturbed nonlinear background may be written as $\psi_p^{(j)} = [a_j + p_j]e^{i\omega_j\tau - i\beta_j\xi}$, where $p_j(\xi,\tau)$ are small complex perturbations that obey a linear partial differential equation. Whenever $p_j(\xi,\tau)$ are τ periodic with frequency Ω , i.e., $p_j(\xi,\tau) = \eta_{j,s}(\xi)e^{i\Omega\tau} + \eta_{j,a}(\xi)e^{-i\Omega\tau}$, their equations reduce to the 4×4 linear ordinary differential equation $\eta' = iM\eta$ with $\eta = [\eta_{1,s}, \eta_{1,a}^*, \eta_{2,s}, \eta_{2,a}^*]^T$. For any given real frequency Ω , the generic perturbation $\eta(\xi)$ may be expressed by a linear combination of exponentials $\exp(iw_j\xi)$ where w_j , $j = 1, \ldots, 4$ are the four eigenvalues of matrix $M = \{M_{ij}\}$,

$$M_{11} = -\Omega^2 - 2\Omega\omega_1 - 2a_1^2,$$

$$M_{22} = \Omega^2 - 2\Omega\omega_1 + 2a_1^2,$$

$$M_{33} = -\Omega^2 - 2\Omega\omega_2 - 2a_2^2,$$



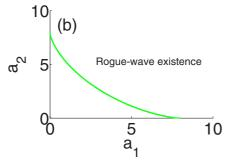


FIG. 7. (Color online) Rogue-wave existence condition. (a) (ω, a_1) plane with $a_2 = 3$. (b) (a_2, a_1) plane with $\omega = 4$.

$$\begin{aligned} M_{44} &= \Omega^2 - 2\Omega\omega_2 + 2a_2^2, \\ M_{12} &= -M_{21} = -2a_1^2, \\ M_{13} &= M_{14} = M_{31} = M_{32} = -2a_1a_2, \\ M_{41} &= M_{23} = M_{24} = M_{42} = 2a_1a_2, \\ M_{43} &= -M_{34} = 2a_2^2. \end{aligned}$$

Since the entries of matrix M are all real, the eigenvalues w_j are either real, or they appear as complex-conjugate pairs. These eigenvalues are the roots of the characteristic polynomial B(w) of matrix M,

$$B(w) = w^4 + B_3 w^3 + B_2 w^2 + B_1 w + B_0,$$

$$B_0 = (\Omega^2 - 4\omega^2) [4(a_1^2 + a_2^2 - \omega^2) + \Omega^2] \Omega^4,$$

$$B_1 = 16\omega (a_1^2 - a_2^2) \Omega^3,$$

$$B_2 = -2[2(a_1^2 + a_2^2 + 2\omega^2) + \Omega^2] \Omega^2,$$

$$B_3 = 0.$$

MI occurs whenever M has an eigenvalue w with a negative imaginary part $\mathrm{Im}\{w\} < 0$. Indeed, if the explosive rate is $G(\Omega) = -\mathrm{Im}\{w\} > 0$, initial perturbations grow exponentially as $\exp(G\xi)$ at the expense of the pump waves. Typical shapes of the MI gain $G(\Omega)$ are shown in Fig. 8.

Figure 8(a) corresponds to the case where the nonlinear background modes have opposite frequencies ($\omega_1 = -\omega_2 = \omega$). The higher ω , the higher G. In the special case of equal background amplitudes $a_1 = a_2 = a$, the marginal stability conditions can be analytically found: $\Omega^2 = 4\omega^2$, $\Omega^2 = \max\{4\omega^2 - 8a^2, 0\}$. Thus, for $a^2 > \omega^2/2$ a baseband MI, which includes frequencies that are arbitrarily close to zero, is present (i.e., $0 < \Omega^2 < 4\omega^2$). Instead, for $a^2 \le \omega^2/2$, MI only occurs for frequencies within the passband range $(4\omega^2 - \omega^2)$

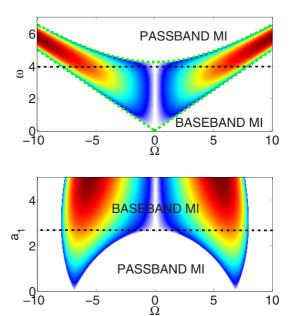


FIG. 8. (Color online) Maps of MI gain 2G of the VNLSE (5). (a) MI on the (Ω, ω) plane, calculated for the cases of $a_1 = 3$, $a_2 = 3$, and $\omega_1 = -\omega_2 = \omega$. Dotted (green) curves represent the analytical marginal stability condition $\Omega = 2\omega$, $\Omega^2 = \max\{4\omega^2 - 8a^2, 0\}$. (b) MI on the (Ω, a_1) plane, calculated for the cases of $a_2 = 3$, $\omega_1 = -\omega_2 = 4$.

 $8a^2$) $< \Omega^2 < 4\omega^2$. We may point out that the rogue waves (6) necessarily exist for $a^2 > \omega^2/2$. Thus, rogue waves (6) and baseband MI coexist.

Figure 8(b) illustrates the case of different frequencies $(\omega_1 = -\omega_2 = \omega)$ and input amplitudes $a_1 \neq a_2$ for the nonlinear background modes. For low values of a_1 , only passband MI is present. By increasing a_1 , the baseband MI condition is eventually attained.

In order to analytically represent the condition for the occurrence of baseband MI, let us consider the limit $\Omega \to 0$. To this aim, we may rewrite the characteristic polynomial as $B(\Omega v) = \Omega^4 b(v)$ consider the polynomial b(v) at $\Omega = 0$, namely, b(v) = $v^4 + b_3 v^3 + b_2 v^2 + b_1 v + b_0$, $b_0 = -16\omega^2 (a_1^2 + a_2^2 - \omega^2)$, $b_1 = 16\omega (a_1^2 - a_2^2)$, $b_2 = -4(a_1^2 + a_2^2 + 2\omega^2)$, and $b_3 = 0$. Let us evaluate now the discriminant of the characteristic polynomial B: If the discriminant is positive, B has four real roots, and no MI occurs. Whereas if the discriminant of B is negative, there are two real roots and two complex conjugate roots, and Eq. (5) exhibits baseband MI. Again, the interesting finding is that the constraint on the sign of the discriminant of the characteristic polynomial B, which leads to the baseband MI condition, turns out to exactly coincide with the sign constraint (7) that is required for rogue-wave existence.

Thus we may conclude that in the defocusing regime, roguewave solutions (6) only exist in the subset of the parameter space where MI is present and in particular if and only if baseband MI is present.

Figures 9 and 10 show two different numerically computed nonlinear evolutions, obtained in the case of baseband MI (leading to rogue-wave generation) and of passband MI,

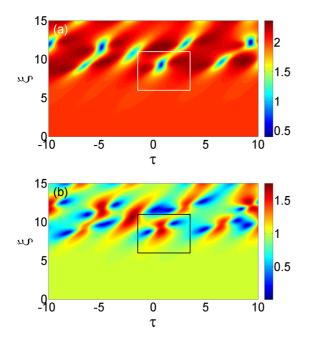


FIG. 9. (Color online) Color plot of (a) $|\psi^{(1)}(\tau,\xi)|$ and (b) $|\psi^{(2)}(\tau,\xi)|$ from the numerical solution of the defocusing VNLSE. The initial condition is a plane wave perturbed by weak random noise. Parameters: $a_1 = 2$, $a_2 = 1$, and $\omega = 1$. A rogue wave is highlighted by a surrounding box.

respectively. These evolutions permit highlighting that the nonlinear evolution of baseband MI leads to rogue-wave solutions of the VNLSE (5). Figure 9 shows the numerically computed evolution of a plane wave perturbed by a small

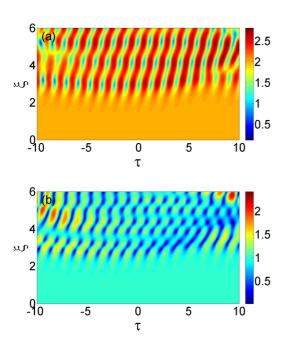


FIG. 10. (Color online) Color plot of (a) $|\psi^{(1)}(\tau,\xi)|$ and (b) $|\psi^{(2)}(\tau,\xi)|$ from the numerical solution of the defocusing VNLSE. The initial condition is a plane wave perturbed by weak random noise. Parameters: $a_1=2$, $a_2=1$, and $\omega=3$. No rogue waves are generated in this case.

random noise in the baseband MI regime. After a first initial stage of linear growth of the unstable frequency modes, for $\xi > 5$ the nonlinear stage of MI is reached. As we can see, MI leads to the formation of multiple isolated peaks (dips) that emerge at random positions. By carefully analyzing one of these peaks, for example, the peak near the point ($\tau = 0, \xi =$ 9), we may clearly recognize the shape of a rogue wave as it is described by the expression (6). Conversely, Fig. 10 shows the numerically computed evolution of a plane wave perturbed by a small random noise in the passband MI regime. After a first initial stage of linear growth of the unstable frequency modes, for $\xi > 2$ the nonlinear stage of MI is reached. In this case, we may observe the generation of a train of nonlinear oscillations with wave numbers corresponding to the peak of MI gain ($\Omega_{\text{max}} = 5$). As was expected, no isolated peaks (dips) emerge from noise in this case, given that the condition for the existence of rogue waves is not verified.

IV. LWSW MODEL

The last model we consider in our survey is the LWSW resonance. It is as well a general model that describes the interaction between a rapidly varying wave and a quasicontinuous one. In optics the LWSW resonance rules wave propagation in negative index media [31] or the optical-microwave interactions [32], whereas in hydrodynamics the LWSW resonance results from the interaction between capillary and gravity waves [33].

For our studies, we write the LWSW equations in the dimensionless form

$$i\psi_{\xi}^{(S)} + \frac{1}{2}\psi_{\tau\tau}^{(S)} + \psi^{(L)}\psi^{(S)} = 0,$$

$$\psi_{\xi}^{(L)} - |\psi^{(S)}|_{\tau}^{2} = 0,$$
(8)

where $\psi^{(S)}(\xi,\tau)$ represents the short-wave complex envelope and $\psi^{(L)}(\xi,\tau)$ represents the long-wave real field; ξ and τ are the propagation distance and the retarded time, respectively; each subscripted variable stands for partial differentiation.

The fundamental rogue-wave solution of Eq. (8) has recently been reported in Ref. [21] and reads as

$$\psi^{(S)} = \psi_0^{(S)} \left[1 - \frac{i\xi + \frac{i\tau}{2m - \omega} + \frac{1}{2(2m - \omega)(m - \omega)}}{(\tau - m\xi)^2 + n^2\xi^2 + 1/4n^2} \right],$$

$$\psi^{(L)} = b + 2 \frac{n^2\xi^2 - (\tau - m\xi)^2 + 1/4n^2}{[(\tau - m\xi)^2 + n^2\xi^2 + 1/4n^2]^2},$$
(9)

where $\psi_0^{(S)}=ae^{i(\omega\tau-\beta\xi)}$ represents the background solution of the short wave, defined by the amplitude a (a>0), frequency ω , and wave number $\beta=\omega^2/2-b$; the amplitude b $(b\geqslant 0)$ defines the background solution of the coupled long-wave real field. The parameters m and n are real, defined by $m=\frac{1}{6}[5\omega-\sqrt{3(\omega^2+l+\upsilon/l)}], n=\pm\sqrt{(3m-\omega)(m-\omega)}$ with $\upsilon=\frac{1}{9}\omega^4+6\omega a^2, \ \rho=\frac{1}{2}\omega^6-\frac{1}{54}(27a^2+5\omega^3)^2.\ l=-(\rho-\sqrt{\rho^2-\upsilon^3})^{1/3}$ for $\omega\leqslant-3(2a^2)^{1/3}$ and $l=(-\rho+\sqrt{\rho^2-\upsilon^3})^{1/3}$ for $-3(2a^2)^{1/3}<\omega\leqslant\frac{3}{2}(2a^2)^{1/3}$. LWSW rogue waves (9) depend on the real parameters a,ω , and b (see Ref. [21] for details on nonlinear wave characteristics). Figure 11 shows a typical LWSW rogue

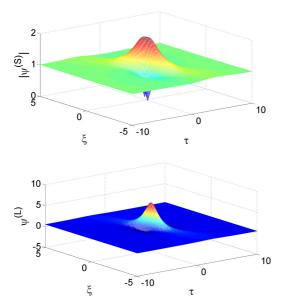


FIG. 11. (Color online) Rogue-wave envelope distributions $|\psi^{(S)}(\tau,\xi)|$ and $|\psi^{(L)}(\tau,\xi)|$ corresponding to expression (8). Here, $a=1, \omega=0$, and b=0.5.

solution. Importantly, the existence condition for rogue waves of the LWSW model is that $\omega \leqslant \frac{3}{2}(2a^2)^{1/3}$.

Let us turn our attention now to the linear stability analysis of the background solution of Eq. (8). Here a perturbed non-linear background can be written as $\psi_p^{(S)} = [a + p_S]e^{i\omega\tau - i\beta\xi}$ and $\psi_p^{(L)} = b + p_L$ where $p_S(\xi,\tau), p_L(\xi,\tau)$ are small complex perturbations that obey linear partial differential equations. Whenever the perturbations p_S, p_L are τ periodic with frequency Ω , i.e., $p_S(\xi,\tau) = \eta_s(\xi)e^{i\Omega\tau} + \eta_a(\xi)e^{-i\Omega\tau}$ and recalling that $\psi_p^{(L)}$ is real, $p_L(\xi,\tau) = g(\xi)e^{i\Omega\tau} + g^*(\xi)e^{-i\Omega\tau}$, the perturbation equations reduce to a 3×3 linear ordinary differential equation $\eta' = iM\eta$ with $\eta = [\eta_s, \eta_a^*, g]^T$ (here the prime stands for differentiation with respect to τ). For any given real frequency Ω , the generic perturbation may be expressed as a linear combination of exponentials $\exp(iw_j\xi)$ where w_i , $j = 1, \ldots, 3$ are the three eigenvalues of the matrix,

$$M = \begin{bmatrix} -\frac{1}{2}\Omega^2 - \omega\Omega & 0 & a \\ 0 & \frac{1}{2}\Omega^2 - \omega\Omega & -a \\ \Omega a & \Omega a & 0 \end{bmatrix}. \tag{10}$$

Since the entries of matrix M are all real, the eigenvalues w_j are either real, or they appear as complex-conjugate pairs. These eigenvalues are obtained as the roots of the characteristic polynomial B(w) of matrix M,

$$B(w) = B_3 w^3 + B_2 w^2 + B_1 w + B_0, \quad B_0 = a^2 \Omega^3,$$

 $B_1 = \omega^2 \Omega^2 - \Omega^4 / 4, \quad B_2 = 2\omega \Omega, \quad B_3 = 1.$ (11)

MI occurs whenever M has an eigenvalue w with a negative imaginary part, i.e., $\mathrm{Im}\{w\} < 0$. Indeed, if the explosive rate is $G(\Omega) = -\mathrm{Im}\{w\} > 0$, perturbations grow larger exponentially, such as $\exp(G\xi)$ at the expense of the pump waves. By calculating the discriminant of the polynomial B, one finds $\Delta = \Omega^6 [\frac{1}{16}\Omega^6 - \frac{1}{2}\Omega^4\omega^2 - \omega(9a^2 - \omega^3)\Omega^2 + 4a^2\omega^3 - 27a^4]$. If the discriminant Δ is

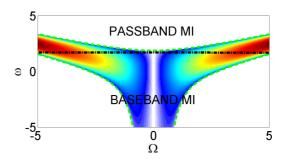


FIG. 12. (Color online) Maps of MI gain 2G of the LWSW Eq. (8). MI on the (Ω, ω) plane, calculated for the case of a=1. Dashed (green) curves represent the analytical marginal stability condition $\Omega^{6} \left[\frac{1}{16} \Omega^{6} - \frac{1}{2} \Omega^{4} \omega^{2} - \omega(9a^{2} - \omega^{3})\Omega^{2} + 4a^{2}\omega^{3} - 27a^{4} \right] = 0.$

positive, the polynomial B has real roots, and no MI occurs. Conversely if the discriminant Δ is negative, the polynomial B has two complex conjugate roots, which means that MI is present for Eq. (8). The marginal stability curves, corresponding to $\Delta=0$, can thus be calculated. Figure 12 shows a typical MI gain spectrum of the LWSW Eq. (8): As one can see, there exist regions of either baseband or passband MI.

As in previous sections, let us proceed now to discuss the MI behavior in the limit situation where $\Omega \to 0$, a condition which characterizes the occurrence of baseband MI. In this regime, the discriminant of the polynomial B reduces to $\Delta = 4a^2\omega^3 - 27a^4$, which leads to the MI condition $\omega < \frac{3}{2}(2a^2)^{1/3}$. Again, the baseband MI condition turns out to exactly coincide

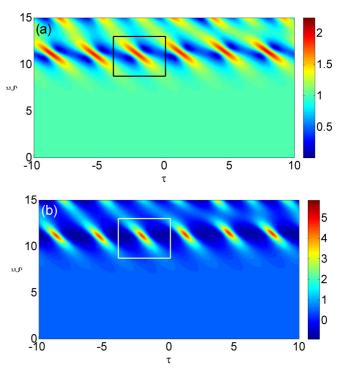


FIG. 13. (Color online) Color plot of (a) $|\psi^{(S)}(\tau,\xi)|$ and (b) $|\psi^{(L)}(\tau,\xi)|$ from the numerical solution of the LWSW equation. The initial condition is a plane wave perturbed by weak seed. Parameters: $a=1,\,b=0.5$, and $\omega=0$. A rogue wave is highlighted by a surrounding box.

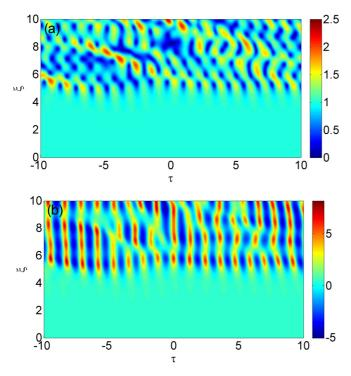


FIG. 14. (Color online) Color plot of (a) $|\psi^{(S)}(\tau,\xi)|$ and (b) $|\psi^{(L)}(\tau,\xi)|$ from the numerical solution of the LWSW equation. The initial condition is a plane wave perturbed by weak random noise. Parameters: a=1, b=0.5, and $\omega=2.5$. No rogue wave is generated in this case.

with the condition for the existence of rogue-wave solutions of Eq. (8)

Figure 13 shows a numerical solution of LWSW, obtained in the case of baseband MI (leading to rogue-wave generation), showing the evolution of a plane wave perturbed by a small random noise. After a first initial stage of linear growth of the unstable frequency modes, for $\xi > 8$ the nonlinear stage of MI is reached. As we can see, MI leads to the formation of multiple isolated peaks that emerge at random positions. By carefully

analyzing one of these peaks, we may clearly recognize the shape of a rogue wave as it is described by the expression (9). Conversely, Fig. 14 shows that, in the passband regime, a train of nonlinear oscillation is generated from noise.

V. CONCLUSIONS

In this paper we studied the existence and the properties of rogue-wave solutions in different integrable nonlinear wave evolution models which are of widespread use, both in optics and in hydrodynamics. Namely, we considered the Fokas-Lenells equation, the defocusing vector nonlinear Schrödinger equation, and the long-wave–short-wave resonance.

We found out that in all of these models, rogue waves, which can be modeled as rational solutions, only exist in the subset of parameters where MI is present but if and only if the MI gain band also contains the zero-frequency perturbation as a limiting case (baseband MI).

We have numerically confirmed that in the baseband-MI regime rogue waves can indeed be excited from a noisy input cw background. Otherwise, when there is passband MI we only observed the generation of nonlinear wave oscillations. Based on the above findings, we are led to believe that the conditions for simultaneous rogue-wave existence and of baseband MI may also be extended to other relevant, integrable, and nonintegrable physical models of great interest for applications, for instance, consider frequency conversion models [34,35] where extreme wave events and complex breaking behaviors are known to take place [36,37].

ACKNOWLEDGMENTS

The present research was supported by the Italian Ministry of University and Research (MIUR, Project No. 2012BFNWZ2) and by the Agence Nationale de la Recherche (Projects No. ANR-13-JS04-0004 TOPWAVE, No. ANR-14-ACHN-0014 NoAWE, and No. ANR-12-BS04-0011 OPTIROC).

^[1] M. Hopkin, Nature (London) 430, 492 (2004).

^[2] S. Perkins, Sci. News 170, 328 (2006).

^[3] E. Pelinovsky and C. Kharif, *Extreme Ocean Waves* (Springer, Berlin, 2008).

^[4] C. Kharif, E. Pelinovsky, and A. Slunyaev, *Rogue Waves in the Ocean* (Springer, Heidelberg, 2009).

^[5] J. M. Dudley, F. Dias, M. Erkintalo, and G. Genty, Nat. Photonics 8, 755 (2014).

^[6] M. Onorato, S. Residori, U. Bortolozzo, A. Montina, and F. T. Arecchi, Phys. Rep. 528, 47 (2013).

^[7] D. H. Peregrine, J. Aust. Math. Soc. Ser. B, Appl. Math. 25, 16 (1983).

^[8] B. Kibler, J. Fatome, C. Finot, G. Millot, F. Dias, G. Genty, N. Akhmediev, and J. M. Dudley, Nat. Phys. 6, 790 (2010).

^[9] A. Chabchoub, N. P. Hoffmann, and N. Akhmediev, Phys. Rev. Lett. 106, 204502 (2011).

^[10] H. Bailung, S. K. Sharma, and Y. Nakamura, Phys. Rev. Lett. 107, 255005 (2011).

^[11] C. Lecaplain, P. Grelu, J. M. Soto-Crespo, and N. Akhmediev, Phys. Rev. Lett. 108, 233901 (2012).

^[12] A. Ankiewicz, J. M. Soto-Crespo, and N. Akhmediev, Phys. Rev. E 81, 046602 (2010).

^[13] U. Bandelow and N. Akhmediev, Phys. Rev. E 86, 026606 (2012).

^[14] S. Chen and L.-Y. Song, Phys. Lett. A 378, 1228 (2014); J. He, S. Xu, and K. Porsezian, J. Phys. Soc. Jpn. 81, 124007 (2012).

^[15] F. Baronio, A. Degasperis, M. Conforti, and S. Wabnitz, Phys. Rev. Lett. 109, 044102 (2012).

^[16] L.-C. Zhao and J. Liu, Phys. Rev. E 87, 013201 (2013).

^[17] B.-G. Zhai, W.-G. Zhang, X.-L. Wang, and H.-Q. Zhang, Nonlinear Anal.: Real World Appl. 14, 14 (2013).

- [18] F. Baronio, M. Conforti, A. Degasperis, S. Lombardo, M. Onorato, and S. Wabnitz, Phys. Rev. Lett. 113, 034101 (2014).
- [19] F. Baronio, M. Conforti, A. Degasperis, and S. Lombardo, Phys. Rev. Lett. 111, 114101 (2013).
- [20] S. Chen and L.-Y. Song, Phys. Rev. E 87, 032910 (2013).
- [21] S. Chen, P. Grelu, and J. M. Soto-Crespo, Phys. Rev. E 89, 011201(R) (2014).
- [22] V. E. Zakharov and L. A. Ostrovsky, Physica D 238, 540 (2009).
- [23] M. S. Ruderman, Eur. Phys. J.: Spec. Top. 185, 57 (2010).
- [24] A. Sluniaev, Eur. Phys. J.: Spec. Top. 185, 67 (2010).
- [25] C. Kharif and J. Touboul, Eur. Phys. J.: Spec. Top. 185, 159 (2010).
- [26] A. S. Fokas, Physica D 87, 145 (1995).
- [27] J. Lenells, Stud. Appl. Math. 123, 215 (2009).
- [28] M. Onorato, A. R. Osborne, and M. Serio, Phys. Rev. Lett. **96**, 014503 (2006).

- [29] P. K. A. Wai and C. R. Menyuk, J. Lightwave Technol. 14, 148 (1996).
- [30] Z. Chen, M. Segev, T. H. Coskun, D. N. Christodoulides, and Y. S. Kivshiar, J. Opt. Soc. Am. B 11, 3066 (1997).
- [31] A. Chowdhury and J. A. Tataronis, Phys. Rev. Lett. 100, 153905 (2008).
- [32] K. Bubke, D. C. Hutchings, U. Peschel, and F. Lederer, Phys. Rev. E 67, 016611 (2003).
- [33] V. D. Djordjevic and L. G. Redekopp, J. Fluid Mech. 79, 703 (1977).
- [34] F. Baronio, M. Conforti, C. De Angelis, A. Degasperis, M. Andreana, V. Couderc, and A. Barthelemy, Phys. Rev. Lett. 104, 113902 (2010).
- [35] M. Conforti, F. Baronio, and S. Trillo, Opt. Lett. 37, 1082 (2012).
- [36] M. Conforti, F. Baronio, A. Degasperis, and S. Wabnitz, Phys. Rev. E 74, 065602 (2006).
- [37] M. Conforti, F. Baronio, and S. Trillo, Opt. Lett. 38, 1648 (2013).